A smart security device for bicycles

Enlin Quental Sr. Interaction Design IDC School of Design, IIT Bombay

Guide: Prof. Girish Dalvi

Problem Statement

Existing cable locks for bicycles have problems in usage. The user has to adjust his **posture for locking & unlocking** the bicycle. As these locks are **not upgraded to latest technology**, these locks are vulnerable to **vandalism** causing bicycle theft.

So there is an opportunity to upgrade the cable lock which will make bicycles more secure and convenient to use.

Goals

- Suitable for all cycles.
- Convenient to use.

Scope

• Users: IITB cyclists.

Primary Research

Conclusions of Research Papers

- High cycling usage in Europe, Eastern China and America.
- People love for novelty.
- Most users use bicycle for leisure trips.
- Sponsored users(employees) used bicycle as more utilitarian.
- Paid users used bicycle on weekends while sponsored users used on weekdays.
- Weather and time affects bicycle usage.

* Robert B. Noland and Muhammad M. Ishaque. 2006. Smart Bicycles in an Urban Area: Evaluation of a Pilot Scheme in London. Journal of Public Transportation, Vol. 9, No. 5. pg 71-95.

Primary Research

Conclusions of Research Papers

- Non-usage of bicycle, rendered mechanical problems.
- Reduced bicycle theft by making custom bicycle parts and tools.
- Paid cyclists preferred to go for downhill rather than uphill.
- Lack of promotion may drop bicycle usage from sponsored users.

* Peter Midgley. 2011. Bicycle-sharing schemes: enhancing sustainable mobility in urban areas. CSD19/2011/BP8.

* Paul J. DeMaio. 2003. Smart bikes: Public transportation for the 21st century. TRANSPORTATION QUARTERLY / WINTER 2003. pg 9-11.

Participants

- 1. IITB cyclists
- 2. Cyclists outside IITB

1. IITB cyclists

| Number of users interviewed | : | 26 |
|-------------------------------|---|-----|
| Аде дгоир | : | 18 |
| Profession | : | Stu |
| Number of boys | : | 21 |
| Number of girls | : | 5 |
| Number of semi - pro cyclists | : | 2 |
| Number of cycle enthusiastic | : | 2 |

26

- 18 36 years old
- Student

1. IITB cyclists

Questions

- About problems faced while they were cycling. Eg: during traffic, long distance travelling, comfort, navigation.
- The problems related to their cycle had experienced. Eg: maintenance & service, flattening of tyres, locking, parking, tracking cycle, theft, mudguard design

1.1 Problems




Parking problems at hostel 12, 13, 14



Bicycle service location near hostel 4

1.1 Problems









1.1 Problems

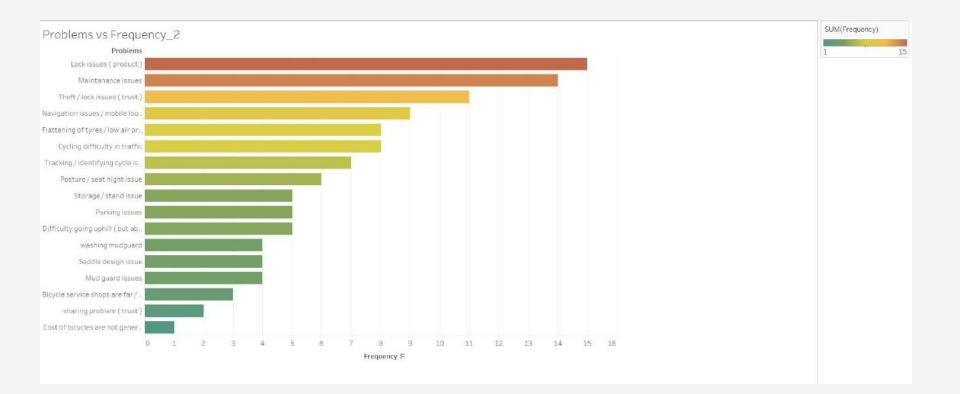


Theft and vandalisms



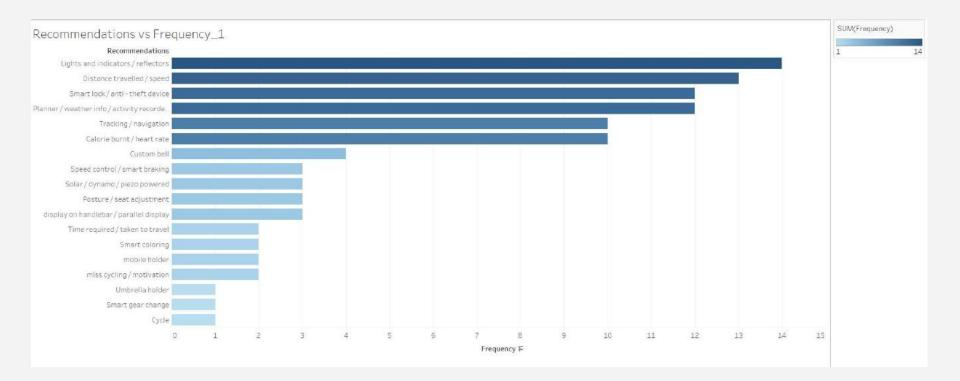


Mudguard problems



1.2 Recommendations

- Distance travelled/speed
- Smart lock
- Lights and indicators
- Planner/weather info/activity recorder/maintenance notifier



1.3 Conclusion

- Common problems: Maintenance, air pressure, navigation, locking, and mudguard.
- Redesign: Bicycle locks.
- A second study was then done focusing on the problem faced during locking and unlocking of cycles.

2. Cyclists outside IITB

- Place
- Number of users interviewed
- Age group
- Profession

- : Hiranandani, R-city mall and Nahar
- : 10
- : 18 56 years old
- : Professor, Student, Mechanic, Delivery Man, Flower Seller.

2. Cyclists outside IITB

Questions

- The lock they had for their bicycle.
- How much you they trust their bicycle lock.
- Preference of the current lock.
- About problems faced during locking and unlocking their bicycle.
- The usual places you put your lock on the bicycle.
- Convenience of their bicycle lock.
- Opinion towards digitalizing the bicycle lock or making the lock smart.
- Features that a bicycle lock should have.

2.1 Findings

- Commuters use classic bicycle.
- Bicycles had mounted lock.

2.1 Findings




Bicycles used for delivering products to customers. Place : Nahar and Hiranandani

2.2 Conclusion

- Problems of lock were faced by those users who had sports bicycles and locks of type cable lock.
- Increase in bicycle usage, demand and development in Mumbai in near future.

Secondary Research

1. Bicycle locks



Secondary Research

1. Bicycle locks

| Locks | Toughness | Bulky | Weight | Flexible | Reliable |
|-------------------------|-----------|-------|--------|----------|----------|
| U - locks and D - locks | 5 | 5 | 5 | 4 | 3 |
| Chain lock | 4 | 3 | 4 | 5 | 2 |
| Cable lock | 2 | 2 | 1 | 3 | 1 |
| Wheel lock | 3 | 3 | 2 | 2 | 2 |
| Locking skewers | 3 | 1 | 1 | 1 | 4 |
| Wheel tether | 4 | 1 | 1 | 5 | 3 |
| Disc rotor lock | 4 | 1 | 1 | 1 | 4 |
| Smart locks | 3.8 | 3 | 3 | 2 | 5 |
| Forever lock | 5 | 5 | 5 | 4 | 4 |




- Smart locks were mostly used for security.
- Smart locks assist cyclists.

Secondary Research

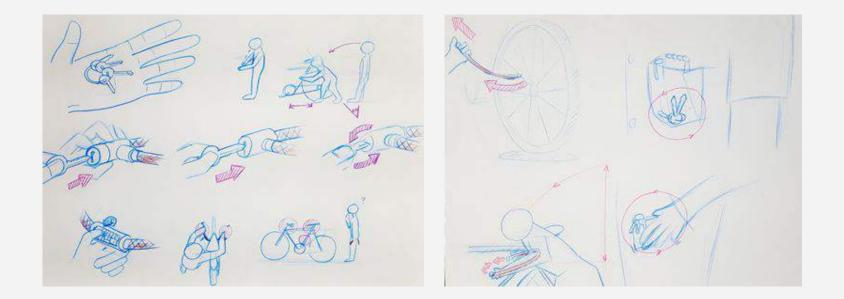
2. Smart bicycle locks

- Proximity locking and unlocking
- Tap button password
- Tracking, theft and motion sensing alert as
 - push notification and 110 dB alarm
- self charging induction and solar powered
- usb charging
- sharing
- GPS, GSM and BLE connectivity

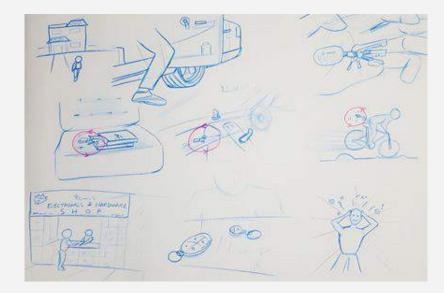


From left to right starting from top to bottom : Lock8, Skylock, Bitlack, deeper lock, Linka, Noke U-Lock, ILockit, Bisecu smart lacks.

Problems and Gaps

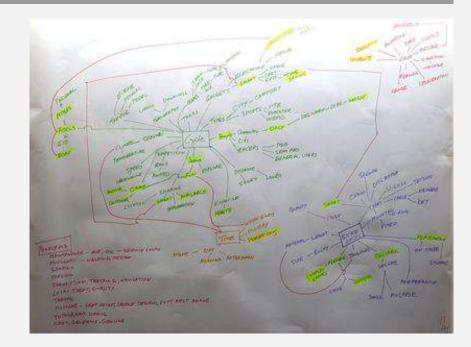


Problems and Gaps



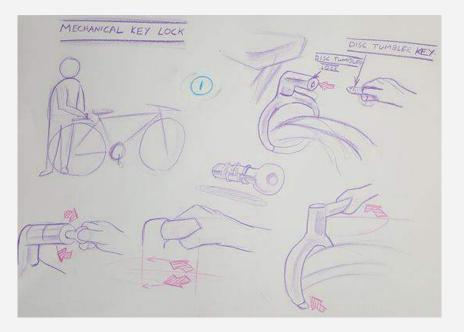
Focused on convenience.

- Mechanical Lock
- Electrical Lock
 - Automatic system
 - Manual system



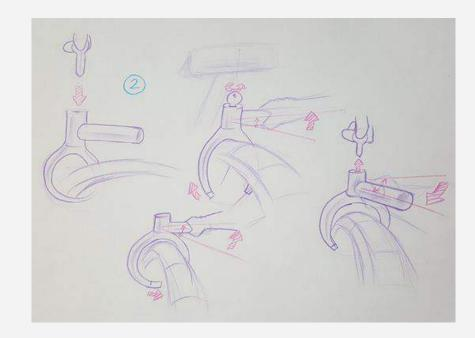
1.1 Mechanical

Manual Locking system v 1.0




1.1 Mechanical

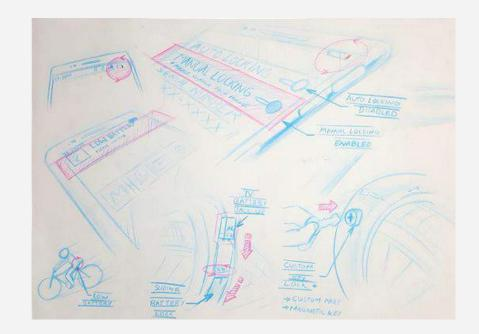
Manual Locking system v 2.0



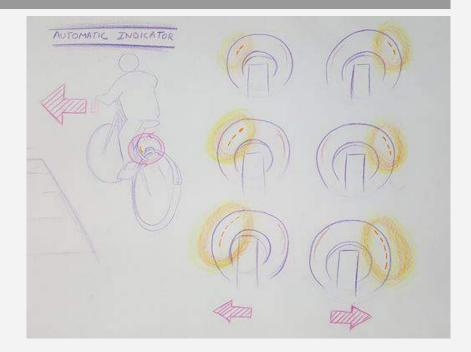
1.2 Electrical




1.2 Electrical



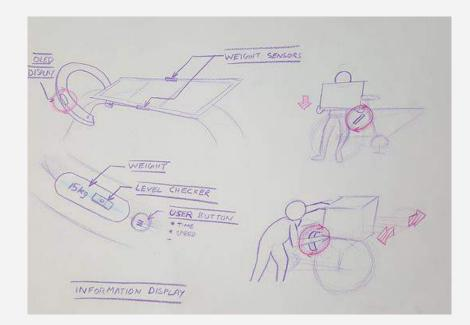
1.2 Electrical



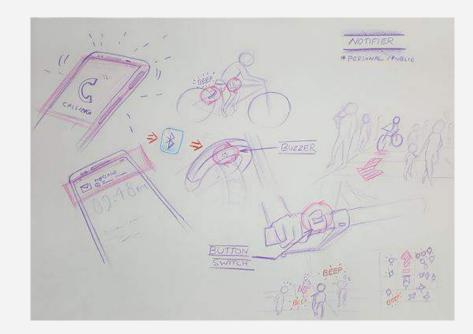
1.2 Electrical



1.2 Electrical

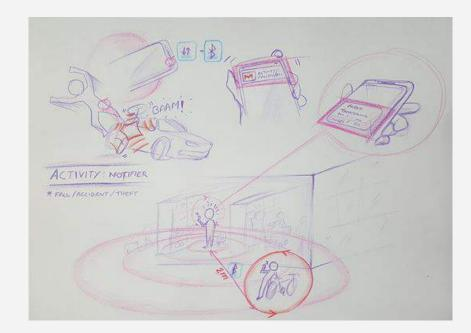


1.2 Electrical



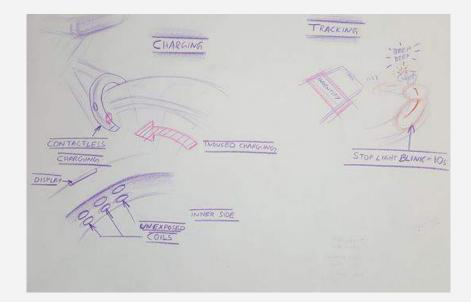
1.2 Electrical

2.1 Mounted lock

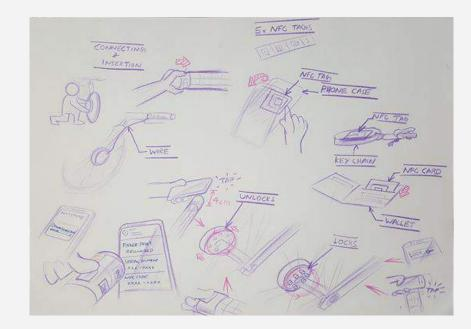


1.2 Electrical

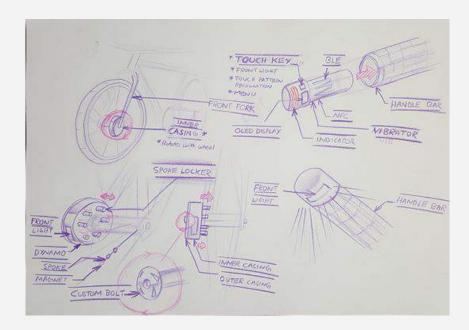
2.1 Mounted lock



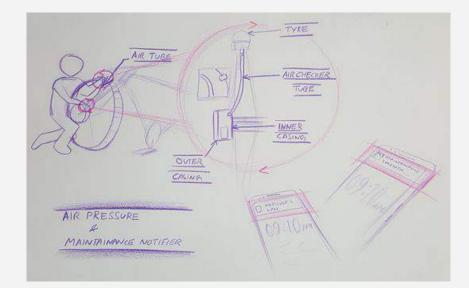
1.2 Electrical



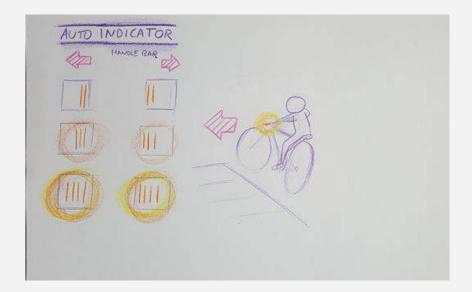
1.2 Electrical



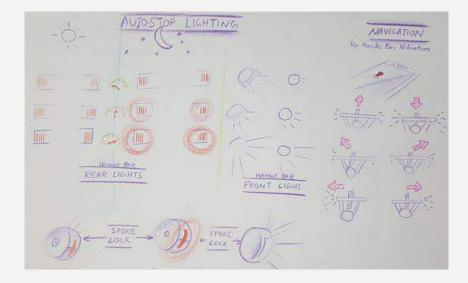
1.2 Electrical



1.2 Electrical



1.2 Electrical



2. Conclusion


Redesigning mounted lock — Concept 2.1 : mounted lock



Smart Locks

1. Features in existing smart locks

- Proximity locking and unlocking
- Tap button password
- Tracking, theft and motion sensing alert as push notification and 110 dB alarm
- Self charging: induction and solar powered
- USB charging
- sharing
- GPS, GSM and BLE connectivity

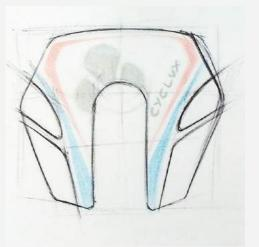


Fram left to right starting from top to bottom : Lock8, Skylock, Bitlock, deeper lock, Linka, Noke U-Lock, ILockit, Bisecu smart locks.

Smart Locks

2. Proposed smart lock, Cyclux — unique features

- Stop lights, and indicators
- Electronic rotary combination lock
- Navigation assist light and sound
- Bicycle identification light and sound
- Load distribution info light
- E horn, emergency light
- Cylindrical lock shackle



Wireframe

Low fidelity

Paper prototypes

Helped

- putting ideas faster
- Grouping
- Order




Wireframe

High fidelity

Adobe XD

Link -

https://xd.adobe.com/view/29ad7c88-6ed0-4f9e-7ff2-6f83862ae8aa-5f9c/?fullscreen



Cyclux

Mood palette

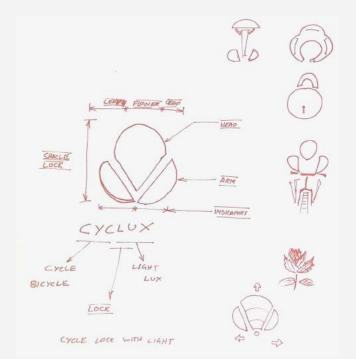


Cyclux

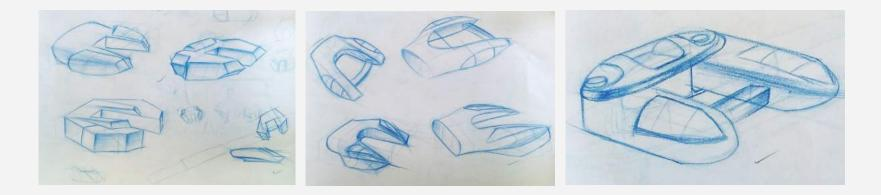
Logo

Abstract image :

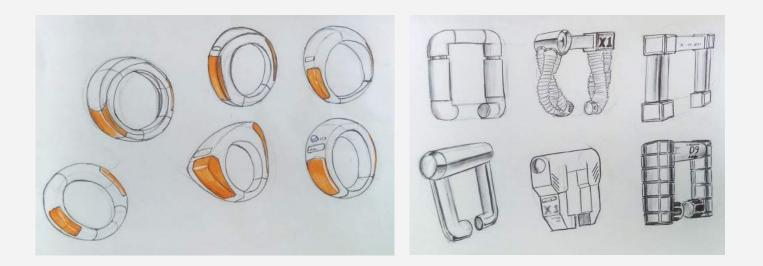
- Shape shackle lock
- Head of a cyclist with arms on handlebar
- Petal and sepals flower bud, representing green & eco-friendly
- Form a stop light and indicators on either
 - side, which comes below a saddle
- Vision coverage of a person



Form exploration — sketches




Form exploration — sketches



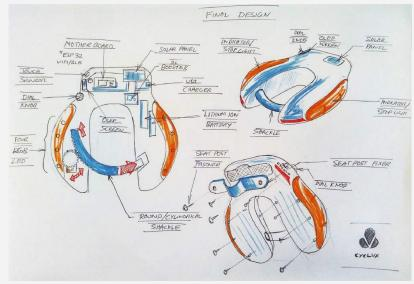
Form exploration — sketches

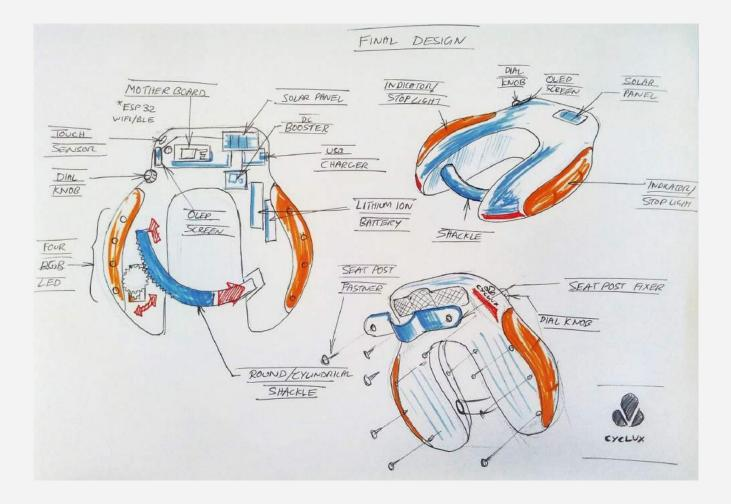
Proposed pre-final products and color theme.



Form exploration — sketches

Proposed final product








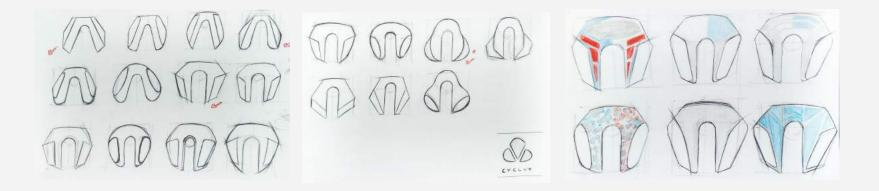












AND AND AND AND AND CYCLUS

Form exploration — physical


The final design




Final Renderings

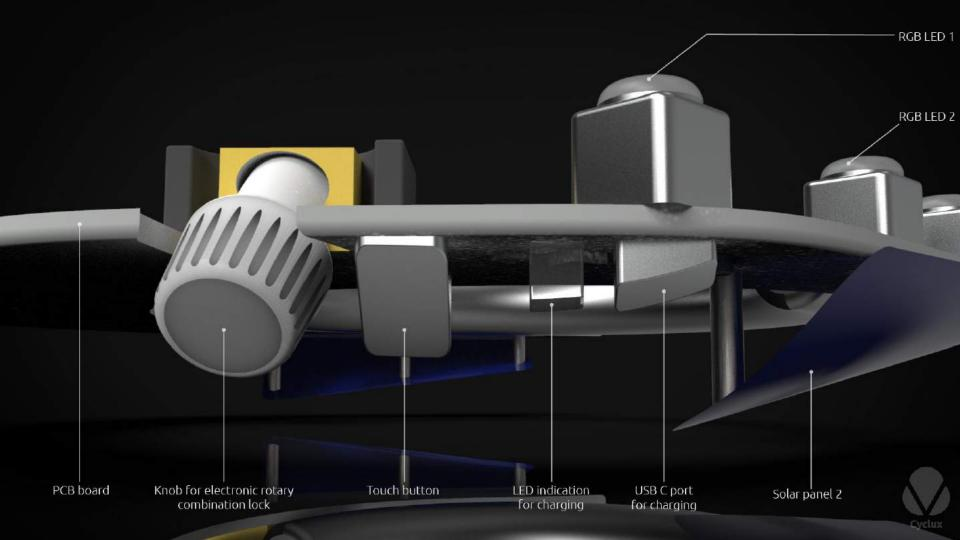









| | Knob for electronic rotary combination lock |
|---|---|
| | Touch button |
| | LED indication for chargin USB C port for charging |
| | |
| | |
| $ \langle \rangle \langle \rangle \rangle \rangle \rangle $ | • Solar panel 2 |
| Solar panel 1 | |
| | |
| Shackle | Cyclux |








3D printed form




Mockup model

Electronics component placement checking on the template.




Mockup model


Electronics component on the vacuum formed pre-final product.


















Evaluation on :

- Product form
- Working prototype



Protocol

- Users: 10 IITB cyclists
- Session Duration: 45 minutes per user

Protocol

Time : 45 minutes per user



Protocol

Questions

- Form matches with the bicycle
- Color matches with the bicycle
- Suitable for all bicycle
- Convenience
- Assisting features for cyclist
- Security
- Overall

Protocol

Method

User is presented with the 3D printed form and shown reference images of the rendering on the form from a laptop.

User is asked to explore the form in 5 minutes.

After the given time, the user will be asked to evaluate on the form and color scheme used on it, from the given questions.

Protocol

Method

After answering the initial round of questions, the user is shown the working prototype, which was fixed to a bicycle.

Demonstration on the functions and usage of the working prototype was given.

User was given 5 — 10 minutes to use the working prototype by riding the bicycle.

User was asked to evaluate on the working prototype from the given questions.

Findings — form

- Product perceive as spaceship, joystick, lock and remote control.
- Product is for MTB cycles.
- Smart security device.
- Colors are funky, edgy, sporty and towards young audience.
- Colors does not go all bicycles.
- Form does not fit in all bicycles.

Findings — working prototype

- Easy to lock and unlock bicycle.
- False triggers for auto-indication.
- Displaying informations of speed, distance travelled, calories burnt and weight loss are useful.
- It is an upgrade to the user's lock and improves security.
- False anti-theft alert detection.
- Rotary dial lock process is effective but complex process.

Overall





Future scope

- Compact form and better product placement for bicycles.
- Color variations for the product.
- Calibration for auto-indicators.
- Improving anti-alert trigger.
- USB port for charging phones.

Conclusion

Users liked the product and the product had created a positive influence among users.

Acknowledgements

I would like to thank my guide, Prof. Girish Dalvi, for his extreme support, valuable suggestions and guidance throughout my project.

I thank Angela Simon, without whom my user studies outside the campus would not have gone smoothly.

Thank you, D.K. Kini, Rajat Patle, Saijith. M. S, Nipurn Solanki, Kiran Prasanth R, Senior Industrial and Mobility design friends, for helping me out with my product development.

A very special thanks to my brother, Aidren Quental, for 3D printing my product, which otherwise I wouldn't had come with the actual physical model.

Thank you, Malay Dhamelia, for helping me out on my user evaluation plans and brothers of cycle service shop at Y-gate, IITB, for giving away the tyre tube.

I thank all the participants and my IDC friends for their valuable feedback and suggestions on my project.

References

- Robert B. Noland and Muhammad M. Ishaque. 2006. Smart Bicycles in an Urban Area: Evaluation of a Pilot Scheme in London. Journal of Public Transportation, Vol. 9, No. 5. pg 71-95.
- Peter Midgley. 2011. Bicycle-sharing schemes: enhancing sustainable mobility in urban areas. CSD19/2011/BP8.
- Paul J. DeMaio. 2003. Smart bikes: Public transportation for the 21st century. TRANSPORTATION QUARTERLY / WINTER 2003. pg 9-11.
- Simon D.S. Fraser & Karen Lock. 2010.Cycling for transport and public health. pg 739 743.
- John Pucher & Ralph Buehler. 2017. Cycling towards a more sustainable transport future. TRANSPORT REVIEWS, 2017 VOL. 37, NO. 6, pg 689–694.
- https://www.students.org/2014/04/16/bicycle-commuting-benefits-students/
- https://www.indiegogo.com/projects/skylock-the-worlds-first-solar-powered-connected-bike-lock#/

References

- https://www.kickstarter.com/projects/lock8/lock8-the-worlds-first-smart-bike-lock
- https://bitlock.co/
- http://deeperlock.com/
- https://www.linkalock.com/
- https://www.kickstarter.com/projects/fuzdesigns/noke-u-lock-worlds-smartest-u-lock
- https://www.ilockit.bike/en/
- https://www.bisecu.com/
- https://en.wikipedia.org/wiki/Bicycle_lock

Thank you